



This beautifully presented two bedroom character property is situated within easy reach of Trowbridge town centre.

The grade II listed, three storey property offers many features including gas central heating, a wood burning stove, recently restored windows and new radiators. Sold with the benefit of no onward chain.

Ideal First time buy or investment.



The property is situated close to many local amenities including a choice of Primary and Secondary schools. The town centre of Trowbridge is also within easy reach, providing excellent shopping and leisure facilities, a multiplex cinema, numerous pubs and restaurants.

Access to London by train is direct via Westbury (5 miles) and indirect via Trowbridge. The World Heritage City of Bath is also just 11 miles away, famed for its shopping, period buildings and many places of cultural interest.



Two bedroom Grade II listed property

Beautifully presented throughout

Situated within walking distance to the town centre and railway station

Wood burning stove

Gas central heating Recently restored

windows

Recently fitted radiators

Sold with no onward chain

Ideal First time buy or investment





The property comprises

Ground Floor

Lounge

12' 1" x 10' 0" (3.69m x 3.06m)

With wooden front door, stripped wood flooring, storage cupboard under the stairs, radiator, wood burning stove with attractive brick surround, television point and sash window to the front.

Rear Lobby

With loft hatch.

Kitchen

6' 6" x 7' 0" (1.99m x 2.13m)

With tiled flooring, a range of eye level and base units, wood laminate worktops with tiled splashbacks, sink/drainer, integrated electric oven and ceramic hob with extractor hood, space for fridge, washing machine and sash window to the front.

Shower Room

With tiled flooring, white suite comprising shower enclosure with mains rainfall shower, low level W.C, hand basin with vanity unit, inset ceiling spotlights and obscured window to the side.

First Floor

Landing

With storage cupboard and stairs to the second floor.

Bedroom 1

12' 0" x 10' 7" (3.65m x 3.22m) max

With recently fitted radiator, two built storage cupboards (one housing Worcester combi boiler) and sash window to the front.

Second Floor

Bedroom 2

9' 8" x 9' 0" (2.94m x 2.75m) max

With recently fitted radiator, built in wardrobe and window to the side.

Externally

The property also benefits from a front courtyard garden laid to chippings, with a path to the front door.

Council tax

The property is currently in council tax band B.

Tenure

The property is sold as freehold.















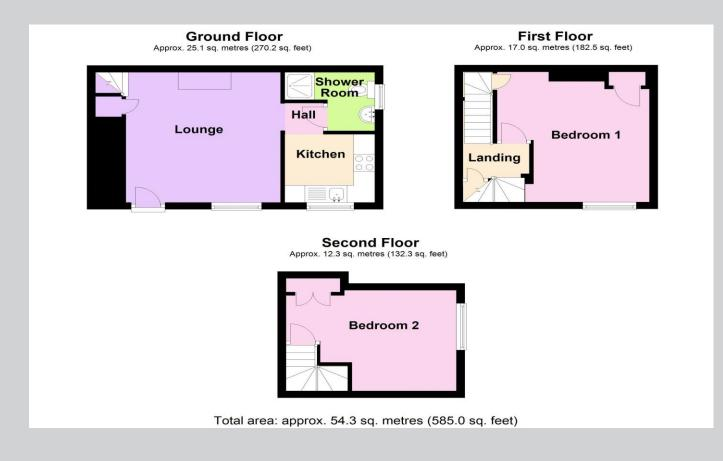


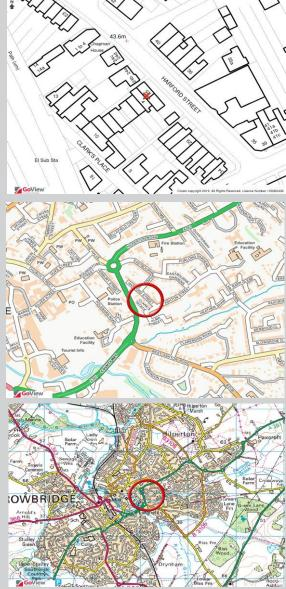














Ground Floor Approx. 25.1 sq. metres (270.2 sq. feet)

Shower Room Lounge

First Floor

Approx. 17.0 sq. metres (182.5 sq. feet)



Second Floor

Kitchen

Approx. 12.3 sq. metres (132.3 sq. feet)



Total area: approx. 54.3 sq. metres (585.0 sq. feet)

Energy Performance Certificate



25, Harford Street, TROWBRIDGE, BA14 7HL

Dwelling type: End-terrace house Date of assessment: 11 April 2019 Date of certificate: 12 April 2019

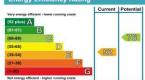
Reference number: 9398-0011-6264-5921-0920 Type of assessment: RdSAP, existing dwelling Total floor area:

Use this document to:

Compare current ratings of properties to see which properties are more energy efficient
 Find out how you can save energy and money by installing improvement measures

Estimated energy costs of dwelling for 3 years: Over 3 years you could save			£ 2,340 £ 489
	Current costs	Potential costs	Potential future savings
Lighting	£ 153 over 3 years	£ 117 over 3 years	You could save £ 489
Heating	£ 1,923 over 3 years	£ 1,542 over 3 years	
Hot Water	£ 264 over 3 years	£ 192 over 3 years	
Totals	£ 2,340	£ 1,851	over 3 years

These figures show how much the average household would spend in this property for heating, lighting and hot water and is not based on energy used by individual households. This excludes energy use for running appliances like TVs, computers and cookers, and electricity generated by microgeneration.



The higher the rating the lower your fuel bills are likely to

The potential rating shows the effect of undertaking the recommendations on page 3.

The average energy efficiency rating for a dwelling in England and Wales is band D (rating 60).

The EPC rating shown here is based on standard assumptions about occupancy and energy use and may not reflect how energy is consumed by individual

Typical savings over 3 years Indicative cost Recommended measures £4,000 - £14,000 1. Internal or external wall insulation £ 198 2 Draught proofing £80 - £120 £ 18 3 Low energy lighting for all fixed outlets £ 30

See page 3 for a full list of recommendations for this property





01225 75553

info@wrightsresidential.co.uk
www.wrightsresidential.co.uk

Alteet, Trowbridge, Wiltshire, BA14 8ER

Disclaimer

While every reasonable effort is made to ensure the accuracy of descriptions and content, we should make you aware of the following guidance or limitations:

The Agent has not tested any apparatus, equipment, fixtures and fittings or services and so cannot verify that they are in working order or fit for the purpose. A Buyer is advised to obtain verification from their Solicitor. Items shown in photographs are NOT included The Agent has not had sight of the title documents. A Buyer is advised to obtain verification from their Solicitor. Items shown in photographs are NOT included unless specifically confirmed with the Vendor's solicitor. They may however be available by separate negotiation. The room sizes are approximate and only intended as general guidance. You must verify the dimensions carefully to satisfy yourself of their accuracy.